## Process Mass Spectrometer

The MGA™iSCAN™ analyzer advances the state-of-the-art in process mass spectrometry with the first double-focusing, magnetic scanning design. Fusing mass spectrometer technology from our military and space businesses, the MGA iSCAN analyzer provides real-time multicomponent gas analysis.

- Superior stability, sensitivity, resolution and ruggedness.
- Rapid analysis time multiple components in less than 30 seconds.
- Investigative scan provides unknown compound identification to better characterize processes.

Measures up to 40 components from low ppb to 100% for as many as 100 sampling sites.

- Mass range of 1-200 amu with 1-300 amu optional.
- Easy to use Cypress<sup>™</sup>
  Windows<sup>®</sup> based
  software designed



vpress

- Communication options including Modbus,<sup>®</sup> Ethernet, OPC<sup>®</sup> and analog protocols.
- Optional validation assistance for 21 CFR Part 11 compliance.



### M G A APPLICATIONS

### Air Separation - Purity

Hydrogen Helium Nitrogen Carbon Dioxide Others

### Ammonia/Urea

H<sub>2</sub>/N<sub>2</sub> Converter Efficiency Feed Gas Reactor Efficiency Separation

### Biotech/Pharmaceuticals

Microbial Fermentation Mammalian Cell Culture Sterilization Vacuum Dryer

### Chemical/Petrochemical

Vinyl Chloride Methanol Ethanol Polyethylene/Polypropylene

### Coal Gasification Ethylene Oxide

Reactor Inlet / Outlet Ethylene Purity

### Fuel Cell Analysis-PEMFC/SOFC

Fuel Source and Converter Emissions

### **Leak Detection**

Hydrogen Leaks Hazardous Gases

### **Liquid Natural Gas**

Separation Efficiency Feedstock

### Petroleum Refining

Hydrogen Production Reformer Tail Gas Flame Stack Monitoring

### Steel Processing

Blast Furnace Top Gas BOF Top Gas Fuel Gases Vacuum Degasser

### Genera

High Purity Analysis
Ambient Air MonitoringLow Level Toxins
Turbine Feed Gas Analysis
Batch Contamination



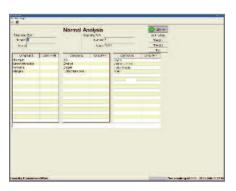


# Cypress<sup>™</sup> Software Power Drives the Process



Cypress<sup>™</sup> Software – Windows<sup>®</sup> Based Cypress is designed to be an intuitive, user-friendly interface to the MGA iSCAN analyzer. It offers a stable and robust platform with easy to use, menu-driven, point and click graphical user interfaces.


- Real-time diagnostics
- Real-time configuration changes
- Sample system controls
- Auto-restart after power failure



### Real-time displays

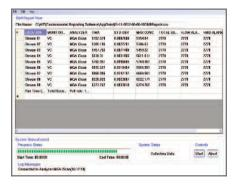
Displays up to 40 components and 100 process streams. User definable port sequence depending on operational parameters, or manually select any single stream.

- Compositional analysis
- Access to alarm conditions
- Display previous analysis of any port without affecting the current analysis
- Real-time trending



### **Communications**

- Standard serial output, ASCII format, Modbus RTU, Bidirectional Modbus
- Other optional protocols include:
- OPC for process control
- 4-20 mA or 0-10 Vdc isolated analog outputs
- Profibus



### **Environmental Reporting Capability**

- Multiple analyzer inputs
- Multiple compound monitoring
- Time weighted averages
- Standard deviations
- Low/mid/high alarm concentration tracking
- Automatic report generations






### **Interface Solutions**

AIT understands that in order for an on-line analyzer to produce reliable results, it must be properly interfaced to the process streams as well as the control system. This is why AIT has engineered scalable solutions to provide turnkey sample systems and communications protocols to ensure that your MGA system produces results you can trust.

### **Customized Sample Interfaces**

The MGA iSCAN analyzer is easily integrated to a variety of accessories providing turnkey system solutions including:

- Multi-point stream switching systems
  - -Rotary or solenoid valve based
  - -Configurable for up to 100 sampling sites



_	_		
FA	•		•

Features	Benefits
Magnetic sector mass spectrometer	Pr <mark>oven supe</mark> rior stability and high sensitivity
Double-focusing design	Hi <mark>gh resolution and</mark> specificity in separating masses
Magnetically scanned	Co <mark>nsistent sensitivity over a 2-20</mark> 0 amu mass range
Electron multiplier (Optional) and electrometer adetector channels	High dynamic range for detecting compounds at ppb to % levels with superior analysis
Reactive Gas Inlet and ion source (Optional)	Measures reactive gases
Software configurable for analyzingup to 40 compounds	Easily programmed for specific applications
Optimized sample path	Real-time compositional analysis
Turbomolecular pump	Long life with rapid vacuum pumpdown time
Modular layout	Simplified maintenance

Better characterization of processes with less frequent calibration

Improved product quality

Provides application versatility

Provides application versatility

Provides application versatility

Compr<mark>ehensive monitoring for tighte</mark>r process control

Rapid identification of process changes

Continuous use with minimal maintenance

Lowest cost of ownership





### **Specifications**

### Spectrometer:

Double-focusing, magnetically scanned design

Mass range: 1-200 amu (1-300 amu optional)

Number of filaments: 2Maximum no. of compounds: 40

Maximum no. of sample

valves under software control: 100

Performance

• Dynamic range: 20 ppb to 100% with optional electron multiplier

700 ppm to 100% w/o optional electron multiplier

• Drift: 1 hour ±0.1% of full scale

1 day ±0.24% of full scale 1 month ±1.0% of full scale

Sample Conditioning Requirements

• Temperature: 20-120°C

• Particles: 2 microns or less

Condensables: None, must be removed prior to entry into MGA

Sample Inlet Requirements

• Minimum/maximum flow: 0.25-1 Liters/min

Max supply pressure:
 0.5 psig/34 mBar (gauge)

• Discharge pressure: Local ambient

**Ambient Environment Conditions** 

Temperature: 20-40°C
 Humidity: <80%</li>

Area Classification

• Standard: General purpose

Optional:
 Air conditioned or vortex cooled

• Hazardous area options: ATEX zone 1 or 2

**Utility Requirements** 

• Line voltage:  $115/230 \text{ Vac } \pm 10\%$ , 50/60 Hz

• Power: 950 VA

Instrument air cooling (purged): 425 liters/min. (226 liters/min.)

Communications

• Standard: RS 232/422 serial communications,

modbus RTU, Modbus TCP/IP

• Optional: Analog (0-10 Vdc or 4-20 mA)

• Optional: Serial Modbus RTU and Ethernet OPC, Profibus

**Physical Dimensions** 

• Analyzer cabinet size: 60"H x 22"W x 23"D

152cm x 56cm x 58cm

• Weight: 440 lb/200 kg

### **MGA Advantage**

- Easily configurable to meet changing application needs
- Designed to monitor reactive gases
- Scalable sample interface solutions
- Global applications and after-market support

### Contact Us

- Windows software upgrades
- Annual maintenance and emergency service contracts
- OEM Certified spare parts
- Trade-in or buyback programs
- Monthly system rentals

AIT also offers the MGA™1200EC™ as well as a broad line of accessories to insure customers get a targeted solution.





### Applied Instrument Technologies®

2121 Aviation Drive Upland CA 91786 • 909 204-3700 T • 909 204-3701 F • ait@AlTanalyzers.com • www.AlTanalyzers.com